

X5 Non-Deal Road Show

US/UK/Europe/Scandinavia

Andrei Gusev, X5 Chief Executive Officer Kieran Balfe, X5 Chief Financial Officer 21 – 31 May 2012





X5RETAILGROUP Disclaimer

This presentation does not constitute or form part of and should not be construed as an advertisement of securities, an offer or invitation to sell or issue or the solicitation of an offer to buy or acquire or subscribe for securities of X5 Retail Group N.V. or any of its subsidiaries or any depositary receipts representing such securities in any jurisdiction or an invitation or inducement to engage in investment activity in relation thereto. In particular, this presentation does not constitute an advertisement or an offer of securities in the Russian Federation.

No part of this presentation, nor the fact of its distribution, should form the basis of, or be relied on in connection with, any contract or commitment or investment decision whatsoever.

No representation, warranty or undertaking, express or implied, is given by or on behalf of X5 Retail Group N.V. or any of its directors, officers, employees, shareholders, affiliates, advisers, representatives or any other person as to, and no reliance should be placed on, the fairness, accuracy, completeness or correctness of the information or the opinions contained herein or any other material discussed at the presentation. Neither X5 Retail Group N.V. nor any of its directors, officers, employees, shareholders, affiliates, advisors, representatives or any other person shall have any liability whatsoever (in negligence or otherwise) for any loss howsoever arising from any use of this presentation or any other material discussed at the presentation or their contents or otherwise arising in connection with the presentation.

This presentation includes statements that are, or may be deemed to be, "forward-looking statements", with respect to the financial condition, results, operations and businesses of X5 Retail Group N.V. These forward-looking statements can be identified by the fact that they do not only relate to historical or current events. Forward-looking statements often use words such as" anticipate", "target", "expect", "estimate", "intend", "expected", "glan", "goal" believe", or other words of similar meaning.

By their nature, forward-looking statements involve risk and uncertainty because they relate to future events and circumstances, a number of which are beyond X5 Retail Group N.V's control. As a result, X5 Retail Group N.V's actual future results may differ materially from the plans, goals and expectations set out in these forward-looking statements. X5 Retail Group N.V. assumes no responsibility to update any of the forward looking statements contained in this presentation.

This presentation is not for distribution in, nor does it constitute an offer of securities for sale, or the solicitation of an offer to subscribe for securities in Australia, Canada, Japan or in any jurisdiction where such distribution, offer or solicitation is unlawful. Neither the presentation nor any copy of it may be taken or transmitted into the United States of America, its territories or possessions, or distributed, directly or indirectly, in the United States of America, its territories or possessions or to, or viewed by any U.S. person as defined in Regulation S under the US Securities Act 1933 (the "Securities Act"). Any failure to comply with these restrictions may constitute a violation of United States, Australian, Canadian or Japanese securities laws. The distribution of this presentation in certain jurisdictions may be restricted by law and persons into whose possession this document or any other document or other information referred to herein comes should inform themselves about, and observe, any such restrictions. Any failure to comply with these restrictions may constitute a violation of the securities law of any such jurisdiction.

For Russian law purposes, the securities mentioned in this presentation (the "Securities") represent foreign securities. It is not permitted to place or publicly circulate the Securities on the territory of the Russian Federation at present. No prospectus for the issue of the Securities has been or is intended to be registered with the Federal Service for Financial Markets of the Russian Federation. The information provided in this presentation is not intended to advertise or facilitate the offer of the Securities in the territory of the Russian Federation. This presentation does not represent an offer to acquire the Securities or an invitation to make offers to acquire the Securities.

The information and opinions contained in this document are provided as at the date of this presentation and are subject to change without notice. Some of the information is still in draft form and neither X5 Retail Group N.V. nor any other party is under any duty to update or inform recipients of this presentation of any changes to such information or opinions. In particular, it should be noted that some of the financial information relating to X5 Retail Group N.V. and its subsidiaries contained in this document has not been audited and in some cases is based on management information and estimates.

Neither X5 Retail Group N.V. nor any of its agents, employees or advisors intend or have any duty or obligation to supplement, amend, update or revise any of the statements contained in this presentation.





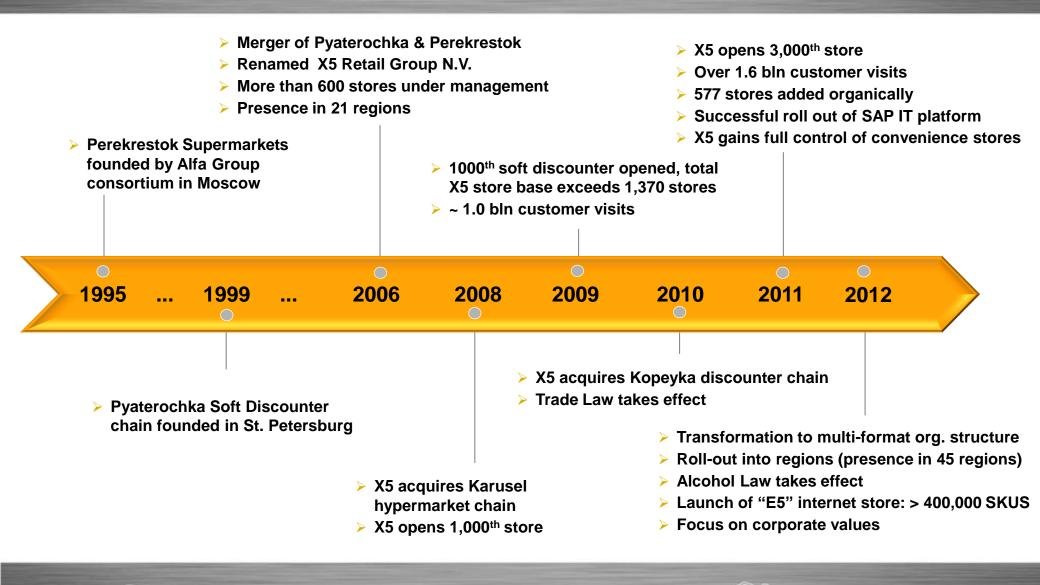
X5RETAILGROUP Agenda

	Торіс	Pg		
I	Key Corporate Milestones	4		
П	Recent Accomplishments	5		
Ш	Company Overview	17		
IV	Strategy, Guidance & Targets	24		
V	Russian Retail Market & Macroeconomic Review	29		
VI	Summary	34		
Appendix 1: Format Details 36				
Appendix 2: Management Bios 47				





X5RETAILGROUP **Timeline of Key Events**



5 Пятёрочка

Перекресток

KAPYCEAL



II Recent Accomplishments





X5RETAILGROUP | Recent Accomplishments

• Business model reorganized to Multi-Format based from Functional based

Терекресток

- Completed senior management appointments
- Expanded SAP platform for sustainable growth
- Stepped-up organic selling space expansion
- Presence in 44⁽¹⁾ of the 62 regions comprising European Russia⁽²⁾
- Launched E5 internet store
- Kopeyka starting to deliver
- Maintained margins

• Improved Return on Equity and Net Operating Cash Flows

(1) Excluding Ukraine

Notes:

(2) According to Rosstat, European Russia accounts for 82% of 2011 total Russian population

5 *Пятёрочка*

6

X5RETAILGROUP **Multi-Format Organization**

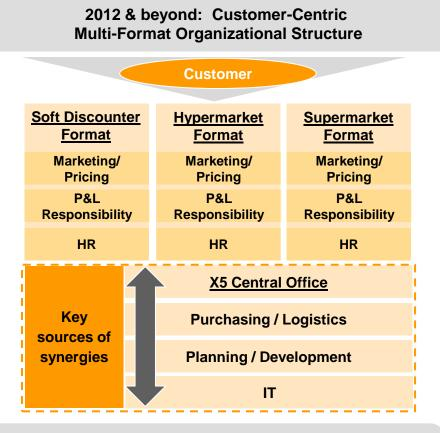
2007 – 2011: Functional Organizational Structure



- Limited focus on customer
- Top-down/centralized decision making

ерочка

Little format autonomy



- Closer to the Customer
- Format accountability for budget & productivity
- Central office more focused on synergies

, Перекресток

KAPYCEAL

X5RETAILGROUP Multi-format - Capturing Wallet Share

X5 Value Proposition – A Store for Every Lifestyle, Budget & Occasion is Nearby

Soft Discounters 5 Пятёрочка 2,643 stores 64% of sales	Net selling space: Assortment: Value proposition:	~ 350 sq. m. on average ~ 3,500 SKUs Convenient and efficient shopping, every day low prices, unique private label offerings and attractive promo for diverse low- and middle-income customer base
Supermarkets The perfection in the perfection is a store in the perfection in the perfection is a store in the perfection is a store in the perfection is a store in the perfection in the perfection is a store in the perfection in the perfection is a store in the perfection in the perfection is a store in the perfection in the perfection in the perfection is a store in the perfection	Net selling space: Assortment: Value proposition:	 1,000 sq. m. on average 11,000 SKUs Differentiated offer for middle and upper income class customers valuing quality & service, wide choice of fresh goods at fair prices supported by original promo & advertising campaigns
Hypermarkets KAPYCEAD 77 stores 13% of sales	Net selling space: Assortment: Value proposition:	~ 5,000 sq. m. on average ~ 22,000 SKUs Economical one-stop shopping with wide range of quality food and supplementary non- food assortment; efficient service at cash registers and engaging weekly catalogues
Convenience Stores Перекресток КОПЕЙКА 82 stores 1% of sales	Net selling space: Assortment: Value proposition:	~ 150 sq. m. on average ~ 2,000 SKUs Convenient shopping in high-traffic zones (near subways, airports, train stations, etc) ready to go meals accounting for up to 50% of assortment (Perekrestok express brand) Convenient shopping in residential areas – focus on fresh (Kopeyka brand)

5 Пятёрочка

Перекресток



8

X5RETAILGROUP Benefits of X5 Multi-Format Organization[®]

Various purchase options in a one-to-one relationship with the customer behind different brands/value propositions

More efficiently captures real estate/location opportunities with varying sizes and formats

) *Пятёрочка* 🥠 Перекресток

КПЕЙКА

X5 Multi-Format/Brand Organization

Shares knowledge and best practices across formats and attracts top talent Efficiencies of scale in purchasing power, IT and supply chain logistics

Ensures a balance between growth

and profitability in a regulated

market environment

(25% market share cap)

Mitigated risk of customer migration to outside networks due to shifts in economic climate and consumer preferences/incomes

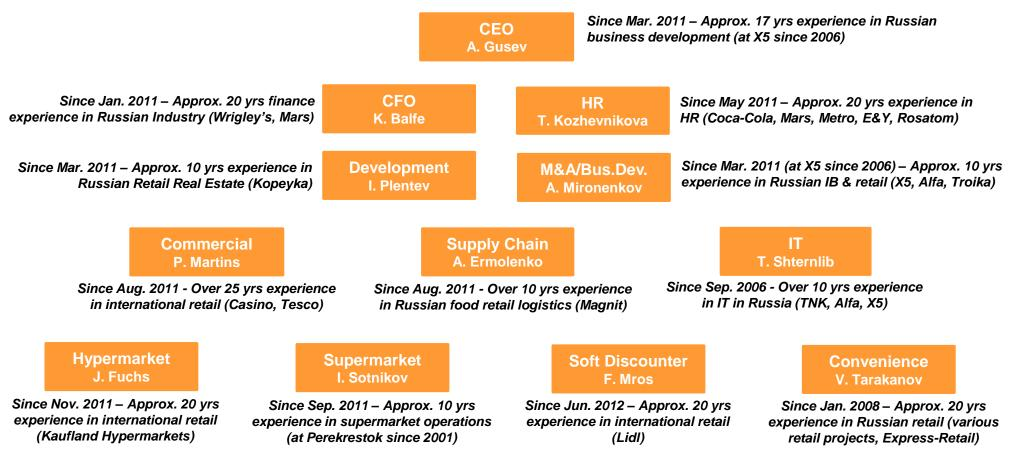
5 Пятёрочка

Перекресток

КАРУСЕЛЬ

X5RETAILGROUP | Management Team⁽¹⁾

X5 Senior Management Team



Note (1): Management bios can be found in the appendices

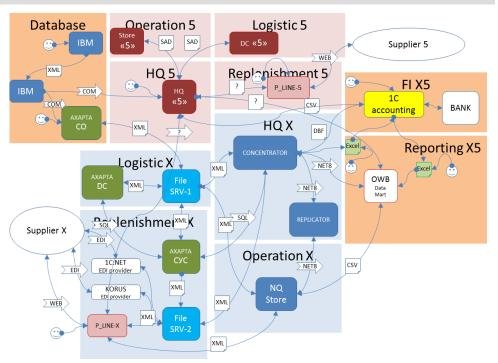
ерочка

Лерекресток

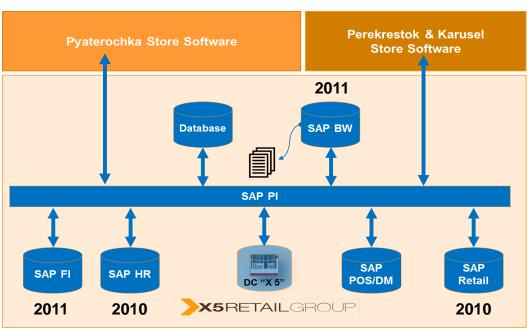
КАРУСЕЛЬ

X5RETAILGROUP | Best In Class IT Platform

Yesterday – Merger of Perekrestok & Pyaterochka



Today – Largest SAP Rollout in Global Food Retail



January 2008: Homemade "IT Spaghetti"

Tomorrow: Rollout of JDA software solutions for supply chain management

Optimized IT Platform to Support Sustainable Growth





X5RETAILGROUP Step-Up in Managed Store Base

Regional Breakdown	2008	2009	2010	2011	Q1 2012
Moscow & Central	492	598	798	1,438	1,506
St. Petersburg & North-West	311	356	408	489	499
Central and North-West regions	803	954	1,206	1,927	2,005
Centralno-Chernozemny	35	37	57	167	173
Volgo-Vyatsky	54	64	92	215	221
Privolzhsky	12	46	77	142	151
Sredne-Volzhsky	29	55	91	160	162
Southern	21	50	87	144	161
Urals	141	160	193	237	256
Other regions	292	412	597	1,065	1,124
Ukraine	6	6	6	10	10
Total number of stores, eop	1,101	1,372	1,809	3,002 ⁽¹⁾	3,139

Substantial presence in competitive but high sales density Central and North-West regions with attractive growth opportunities in new, less competitive regions

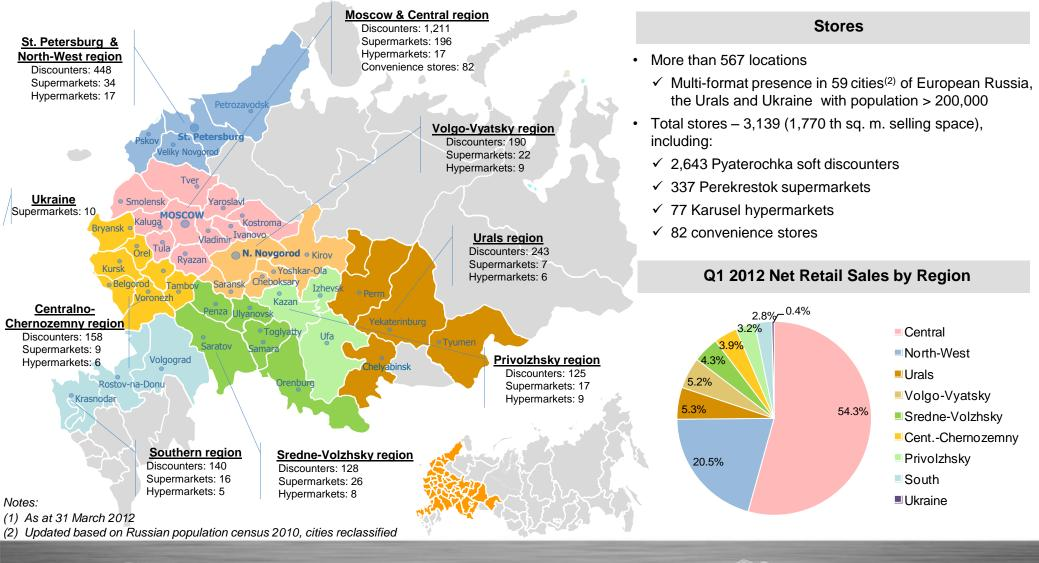
Note (1): Includes Kopeyka stores, which until 1 April 2011 were managed by the Kopeyka team





X5RETAILGROUP | Regional Presence⁽¹⁾

Пятёрочка



, Перекресток

KAPYCEAL

X5RETAILGROUP | Internet Retail Channel - E5.ru

E5 Business Model



E5 at a Glance

Russian E-commerce Market Highlights

- Largest internet audience in Europe (monthly audience 50 mln)
- Market size in 2011 USD 9.0 bln, an increase of 25% y-o-y
- Fragmented market structure with Top-10 players controlling only 10% of the market

X5 2012 goals

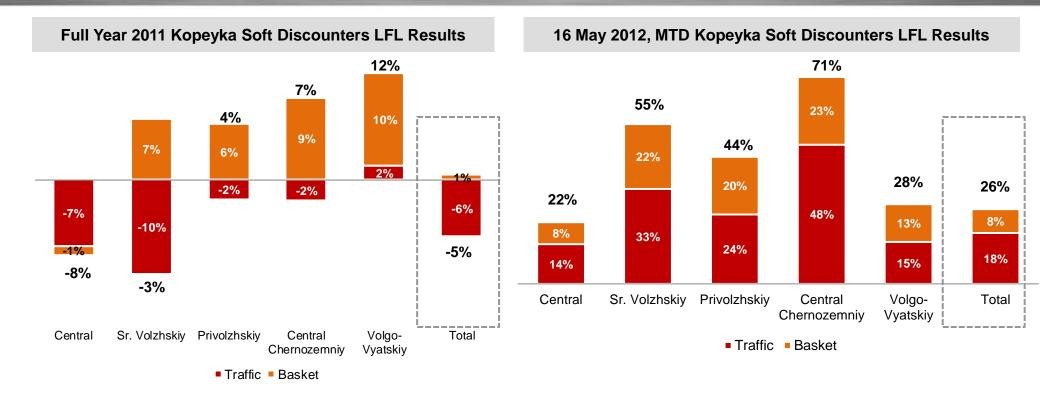
- Staged project roll-out in stores
 - Moscow and Moscow region (~160 supermarkets and ~450 soft discounters)
 - St. Petersburg (~30 supermarkets and ~200 soft discounters)
 - Other regions (~80 supermarkets and ~300 soft discounters)
- Top-3 among peers by website traffic (>200,000 visits per day) by Year-end 2012
- Top-10 among peers by orders by Year-end 2012

Leverage existing logistics and organizational structure to access new customers, increase non-food sales and store traffic

5 Пятёрочка



X5RETAILGROUP **Kopeyka – Starting to Deliver**



LFL results in Central region, where more than 60% of the acquired Kopeyka stores are located and were rebranded last, highlight the effects of increased concentration and scale on store ramp-up compared to store results in other regions



Перекресток

КАРУСЕЛЬ

X5RETAILGROUP **2011** Strategic Priorities Score Card

Customer Focus	 Focus on formats' value propositions Further assortment improvements: local sourcing, private label, non-food 	\checkmark
Organic Expansion	 Step-up in new store openings Special focus on soft discounters, selective openings of supermarkets and hypermarkets Moscow remains an important growth area, while regional expansion is concentrated on regions with existing operations to grow market share, improve local purchasing power and maximize economies of scale 	
Kopeyka Integration	Kopeyka integration fast-tracked to one year	\checkmark
 Supply Chain & IT Systems Further improvement of service levels and product availability to enhance competitive advantages and drive sales Completion of SAP introduction with roll-out of SAP for Enterprise Management 		\checkmark
Hypermarket Turnaround	 Separation from supermarkets for more efficient management of the format Focus on "small boxes", further development of economy-class hypermarkets 	
Tight Financial Discipline	 Prudent cost management Focus on cash generation, working capital management and disciplined CapEx plan execution Gradual deleveraging 	\checkmark

5 Пятёрочка

1, Перекресток

MARYCEAL



III Company Overview

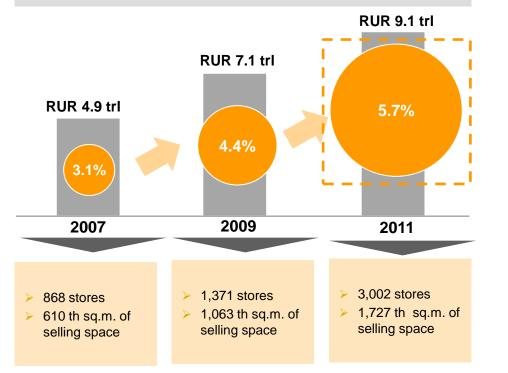




X5RETAILGROUP **X5** - Russia's #1 Retailer⁽¹⁾

Russia's Leading Food Retailers

#	Company nan	ne	Sales 2011, USD mln ⁽²⁾	% in Top-10	% in total market ⁽³⁾
1	X5RETAIL GROUF	×5	15,397	29.0%	5.7%
2	МАГНИТ	Magnit	11,420	21.5%	4.2%
3	Ruchan	Auchan	6,965	13.1%	2.6%
4	METRO	Metro	5,405	10.2%	2.0%
5	дикси	Dixy ⁽⁴⁾	4,143	7.8%	1.5%
6	 Ο΄KEY	O'key	3,138	5.9%	1.2%
7	₽/IEHTA	Lenta	2,823	5.3%	1.0%
8	Континент	7 th Continent	1,767	3.3%	0.6%
9	MOHETKA	Monetka	997	1.9%	0.4%
10	ХОЛИДЕЙ Классик	Holiday Class	i c 994	1.9%	0.4%
		Total	53,050	100.0%	19.5%



Notes:

- (1) Based on net sales
- (2) Net retail sales for FY 2011, X5 estimates for non-public companies
- (3) Based on estimated gross sales, i.e. including VAT; total market size (food retail) USD 310 bln in 2011 as reported by Rosstat
- (4) Based on pro-forma results

Пятёрочка



Evolution of X5 Market Share

Перекресток

Personnel Overview

Headcount

• Year-end 2011, number of X5 employees was approximately 100,000, including 79,000 in-store employees

Compensation package and benefits

- Gross average monthly salary of retail employees in 2011 was RUR 21,900
- Employees' remuneration is split between base salary and bonus in proportion 75/25
- Employee social benefits include: medical and life insurance, discounts at Company stores, corporate transportation, additional vacation days, etc.

Internal communications

- X5 has corporate newspapers for each of the formats, logistics and office employees
- X5 organizes team building events to promote corporate culture and team integrity

Personnel training and development

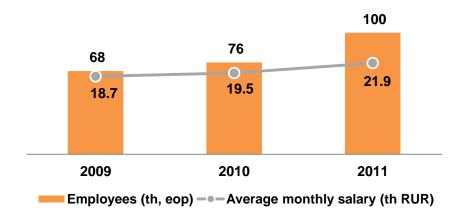
- Over 56,000 employees received training in 2011 at X5 training centers
- X5 maintains an active in-store training program

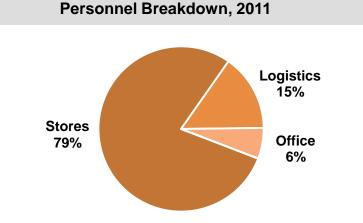
Average number of employees per store (2011):

Format	X5 Employees	Outsource
Soft Discounter	16	7
Supermarket	54	13
Hypermarket	155	33

X5 Headcount and Average Salary

19





VCBAL



Overview

- Established relations with over ~5,000 leading domestic and international FMCG companies and continue to enhance and develop those relations on the back of the growing business scale
- As of 2012, negotiations with suppliers based on customer-driven assortment
- Strategy to build stronger relations not only with leading food producers but with local producers as well. Assortment matrix is supplemented by local items varying from region to region due to different consumer preferences
- Adopted initiatives to start direct imports in order to secure quality and cost positions as well as timing of deliveries

Large Scale of Business

 As the largest retail chain in Russia in terms of sales X5 is the largest buyer for many domestic and international food producers

Wide Geographical Presence

 X5 stores are located in 44 regions of European Russian and Ukraine allowing for wide penetration for vendors

Developed Logistics Network

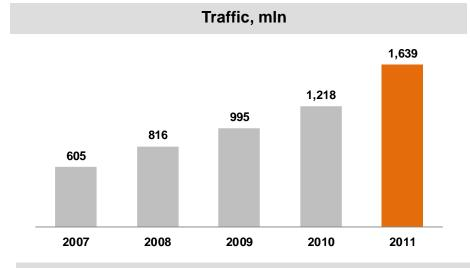
- X5 operates 27 distribution centers, including 12 in the regions, and a substantial transportation fleet
- Vendors share logistics' costs with X5

Favorable purchasing terms

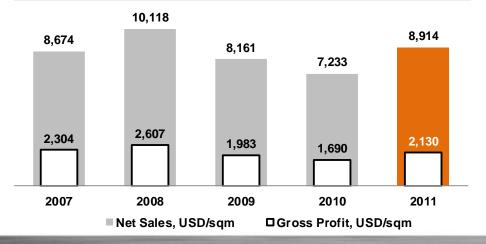




X5RETAILGROUP | Key Operating Metrics

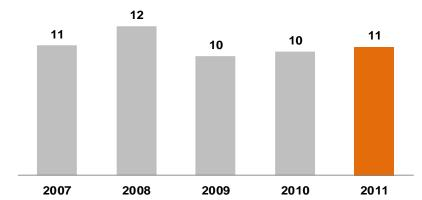


Net Sales and Gross Profit Dynamics

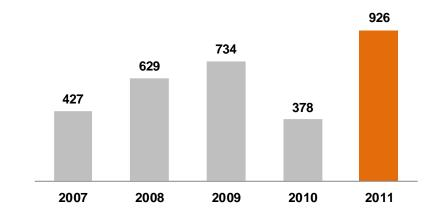


Пятёрочка

Average basket, USD, incl. VAT



Net Cash From Operations, USD mIn



VEXCENT

Перекресток

21

X5RETAILGROUP Corporate Governance

General Meeting of Shareholders Supervisory Board Management Board Audit Committee (3 members) Nomination and Remuneration Committee (4 members) Strategy Committee (4 members)

Corporate Governance

Registered in the Netherlands, X5 is subject to Dutch corporate governance regulations and follows the principles of the UK Corporate Governance Code

ятерочка

Notes:

(1) Management is not represented on the Supervisory Board, only at the Management Board level
(2) Mr. Ashurkov will not stand for reelection to the Supervisory Board at X5's AGM in June 2012
(3) Leading Russian electronics retailer

ory Board		Committee (4 members)		
				Mr. David Gould
		Related Party Committee		Mr. Vladimir Ashurkov ⁽²⁾
ent Board		(2 members)		Mr. Alexander Tynkovan
	L,	→ Strategy Committee (4 members)	Mr. Stephan DuCharme	
		(+ members)	I	Mr. Christian Couvreux

Name	Position	Independent Directors ⁽¹⁾
Mr. Hervé Defforey	Chairman	✓
Mr. Mikhail Fridman	Member	
Mr. David Gould	Member	
Mr. Vladimir Ashurkov ⁽²⁾	Member	
Mr. Alexander Tynkovan	Member	\checkmark
Mr. Stephan DuCharme	Member	√

Retail Experience at Board Level

Member

- Mr. Defforey, former CFO & MD of Carrefour S.A.
- Mr. Couvereux, former CEO of Casino Group

Перекресток

• Mr. Tynkovan, CEO and co-founder of "M.Video"⁽³⁾

Supervisory Board



 \checkmark

X5RETAILGROUP Share Capital⁽¹⁾

Treasury Shares 0.11% Free Float 32.06% Alfa Group 47.86% X5 Directors 0.12% Founders of Pyaterochka 19.85%

Share Capital

Committed Owners and Management

Shares and Trading

- The Company's shares are listed on the London Stock Exchange in the form of Global Depositary Receipts (GDRs)
- Each GDR represents an interest of 0.25 of one ordinary share
- Since 2008, X5's share capital consisted of 67,893,218 issued ordinary shares, with a nominal value of €1.00 each. This represents an equivalent of 271,572,872 GDRs

Note (1): As of 31 March 2012





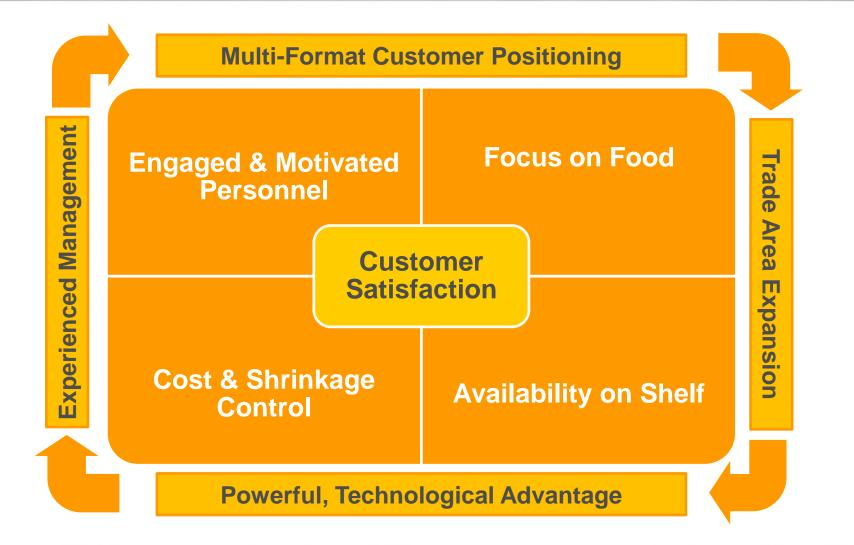


IV Strategy, Guidance & Targets





X5RETAILGROUP X5 Strategy



5 Пятёрочка

У Перекресток

KAPYCEND

X5RETAILGROUP Guidance & Targets

Objective	2012 Guidance	Mid-term Targets ⁽¹⁾		
Focus on Sales & Margins	 Net RUR retail sales growth of 15% - 20% Maintain EBITDA margin above 7% Stronger sales results, expected in 2H 2012 	 Maintain EBITDA margin above 7% Increase share in Russian retail market to ~7%-8% 		
Invest in Growth	 CapEx target of approximately RUR 45 bln for record expansion: New stores ~ 60%; Logistics & IT ~ 30%; Reconstruction ~ 10% ~18% net increase in retail selling space (300,000 sq. m.) 	 CapEx target of ~RUR 45-55 bln per year for continued organic expansion: New stores ~ 70%; Logistics, Reconstruction & IT ~ 30% Over 50% net increase over 2011 retail selling space (>1,000,000 sq. m.) 		
Improve Customer Experience	 Soft Discounters: lead the market in offering low prices and convenient location Supermarkets: focus on quality and enhanced fresh offerings, supported by original promotions and advertising campaigns Hypermarkets: move to improved assortment and uniform layout/customer experience 			

1, Перекресток

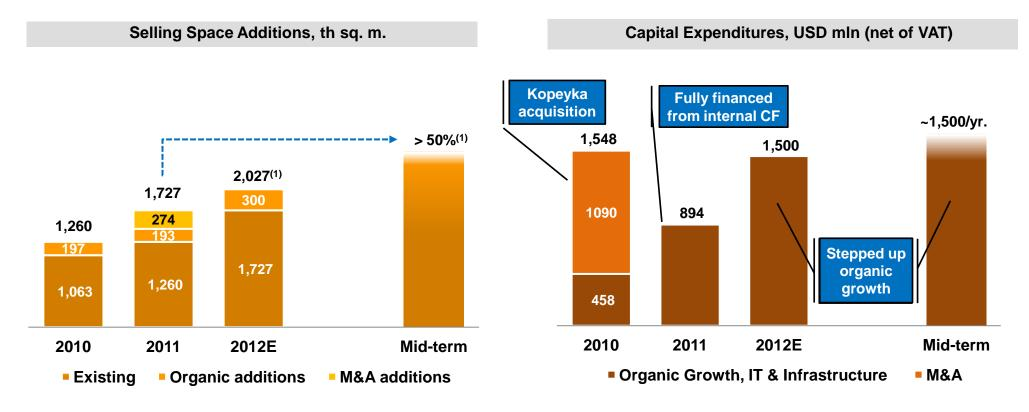
26

KAPYCEAL

Note (1): Subject to review on an annual basis



X5RETAILGROUP Investing in Growth & Regions



Over 50% of 2012 mid-term expansion to come from regional organic growth (regions other than Central and NW)

терочка

Current and future capex targets primarily organic growth and investments in supply chain

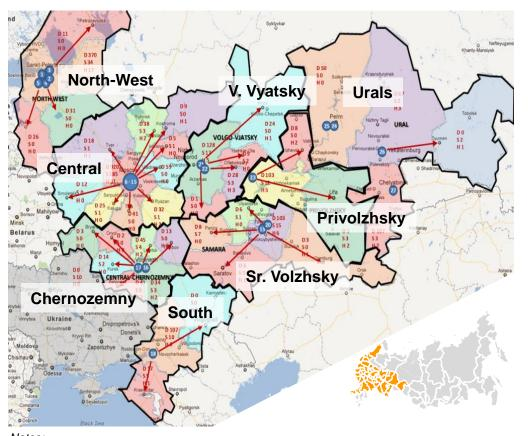
Note (1): Based on Company data as of May 2012

, Перекресток

X5RETAILGROUP **X5** Distribution Capabilities

Перекресток

Distribution center (DC) locations

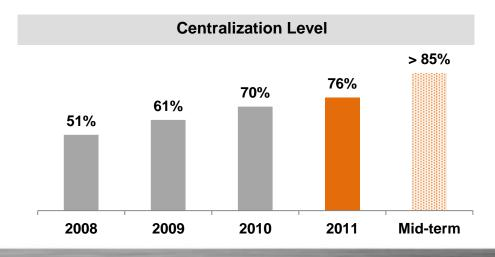


Notes: (1) As at 30 April 2012 (2) As at 31 March 2012 (does not include 10 stores located in the Ukraine)

Пятёрочка

Space, # of Stores # of DCs Region Serviced⁽²⁾ th sq. m. 297.6 10 1,506 Central North-West 80.4 5 499 V.-Vyatsky 23.6 2 221 38.7 256 Urals 4 Central Chernozemny 30.7 2 173 22.6 2 162 Sr.-Volzhsky 13.6 161 South 11.6 151 Privolzhsky 518.8 27 3.129 Total

Warehouse Space⁽¹⁾



KAPYCEAL

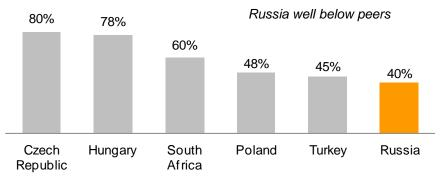


V Russian Retail Market & Macroeconomic Review



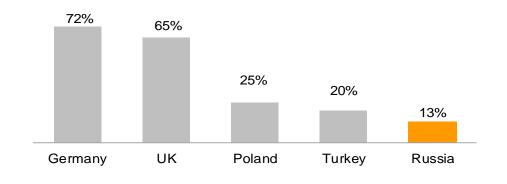


Modern retail penetration in developing markets, 2010



Sources: X5 estimates , Citi, Euromonitor

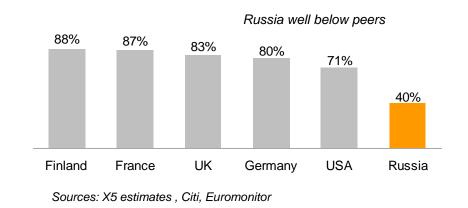
Market share of top-5 largest players, 2010



1ерочка

Source: Deutsche Bank

Modern retail penetration in developed markets, 2010



Comments

- Russian food retail market is one of the most attractive markets to invest in the world:
 - ✓ 5th largest food retail market in Europe
 - Modern retail penetration of 40%; well below average of CEEMEA and developed markets
 - ✓ Top-5 players occupy only about 13% of the market versus, for example, 20% in Turkey and 65% in UK

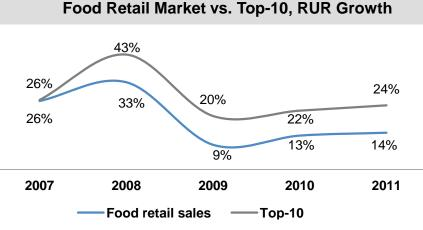
Перекресток

АРУСЕЛЬ

X5RETAILGROUP | Russian Retail Market

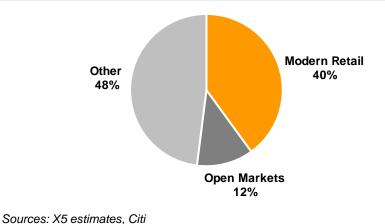


Sources: X5 estimates, Rosstat, Planet Retail



ерочка

Russian Retail Market Structure, 2010



Comments

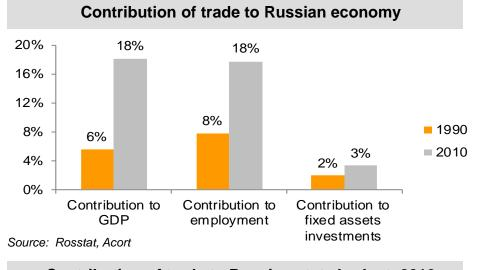
- Russian Retail market Compound Average Growth Rate (CAGR) forecast for 2012-2014: ~ 6-10%, nominal terms
- We expect CAGR of leading (Top-10) players to substantially exceed the market's nominal growth rates to reach 15%-25% in next 3 years, on declining market share of non-modern retail trade
- Modern retail formats will partially cannibalize market share of open markets, kiosks and other non-organized retailers to reach at least 50% within the next 3-5 years

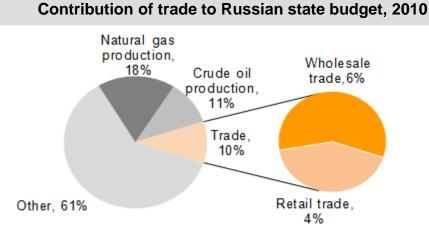
Перекресток

Sources: Rosstat, X5 estimates

31

Перекресток





ерочка

Source: Rosstat, Acort

Comments

- Trade sector represents one of the key contributors to Russian economy:
 - ✓ Trade input to GDP has tripled from 1990 to 2010
 - Trade contribution to employment has more than doubled since 1990
 - ✓ Trade share in Russia's fixed assets investments has been up by about 50% from 1990 to 2010
 - ✓ Tax input from trade to the state budget is comparable to that of crude oil production
- Consumer's per capita spending on grocery has grown by approximately 66% from 2007 to 2011

32

X5RETAILGROUP Understanding LFL Results

Key Factors Driving LFL Results in Developing Russian Food Retail Market

Controllable – Highly Correlated:

- New store/old store ratio (Growth rate)
- Store concentration
- Geography (Competitive vs. Less competitive markets)
- Marketing mix Assortment & prices

Non-controllable

- Inflation
- Population size
- Increase in disposable income
- Depreciation/Appreciation of RUR vs. USD
- Competitor activities

LFL results are driven by regional expansion and sales growth in markets where concentration and scale are lowest

Growing market share drives overall store cluster profitability despite decreasing LFL sales







VI Summary





X5RETAILGROUP X5 Investment Case

#1 Russian Retailer⁽¹⁾ With Substantial Growth Opportunities

- Modern food retail is one of the fastest growing industries in Russia
- Solid platform for growth in Russia's still developing, modern retail market
- Store base in the high density Central (Moscow) & North-West (St. Petersburg) regions generates healthy cash flow for growth
- Current level of penetration and market share in other regions provides substantial growth opportunities
- Scale plus logistical capabilities delivers favorable terms from suppliers

Перекресток

- Best in class IT platform to support sustainable growth
- Experienced and pragmatic management team
- Attractive entry point based on valuation

рочка

Note (1): Based on net sales

Creating Shareholder Value





Appendix 1: Format Details





X5RETAILGROUP **Pyaterochka Soft Discounters**

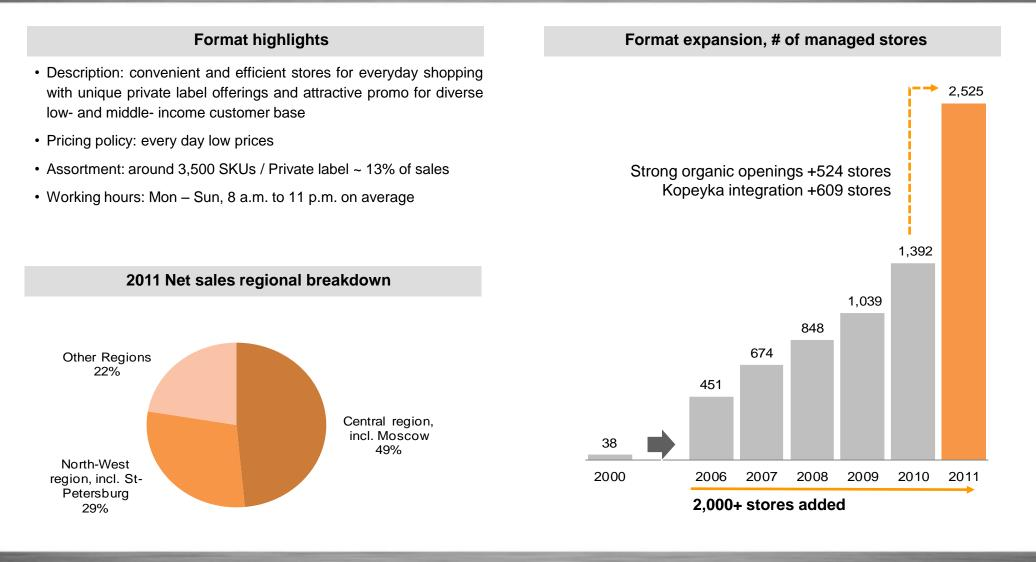








X5RETAILGROUP **Pyaterochka Soft Discounters**



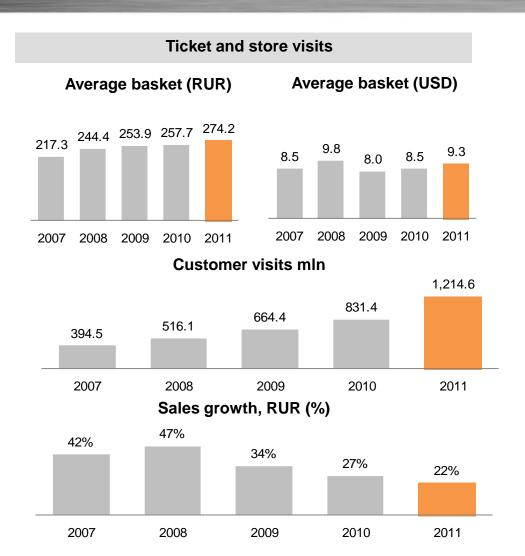
🛷 Перекресток

терочка

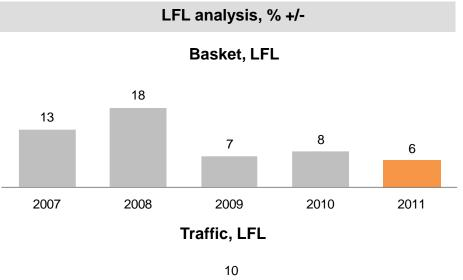
KAPYCENE

X5RETAILGROUP Pyaterochka: Key Operating Statistics ³⁹

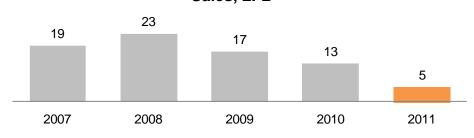
1/2 Перекресток



5 Пятёрочка







MARYCENE

X5RETAILGROUP **Perekrestok Supermarkets**









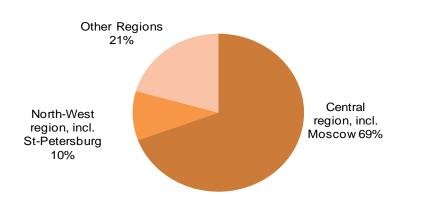
X5RETAILGROUP | Perekrestok Supermarkets

Format highlights

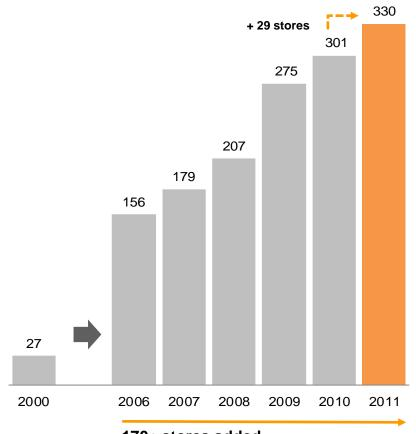
Format expansion, # of stores

- Description: conveniently located stores with focus on fresh and service, wide choice of goods for middle- and upper-income people, who value quality and trust
- Pricing policy: price leader across supermarket format peers
- Assortment: ~11,000 SKUs
- Working hours: stores operate from 8 a.m. to 11 p.m. on average from Monday to Sunday, (while ~45% of stores operate 24 hours a day)





ятерочка



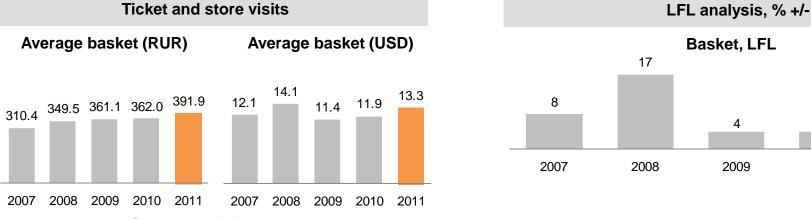
170+ stores added

VEBAS

Перекресток

41

X5RETAILGROUP | **Perekrestok: Key Operating Statistics** 42

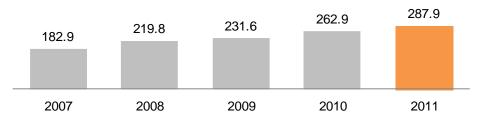



Customer visits, mln

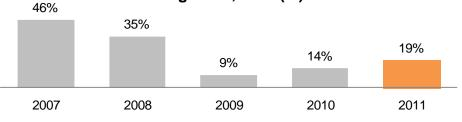
2007

2008

2009







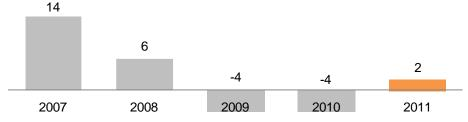
Traffic, LFL

8

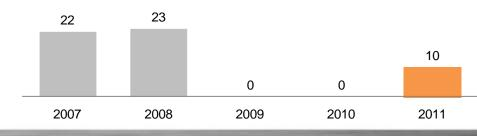
2011

4

2010



Sales, LFL



5 Пятёрочка

Перекресток

KADXCBAL

X5RETAILGROUP **Karusel Hypermarkets**





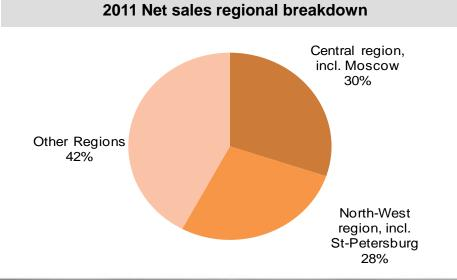




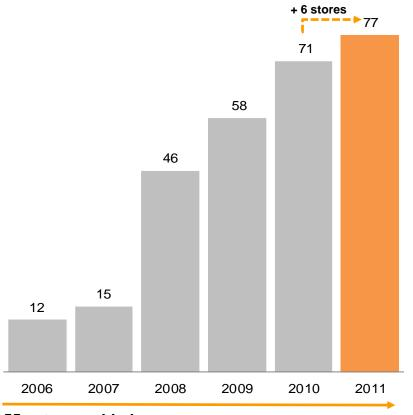
X5RETAILGROUP | Karusel Hypermarkets

Format highlights

- Description: Economical one-stop shopping with wide range of quality food and non-food assortment; efficient service at cash registers and engaging weekly catalogues
- Pricing policy: lowest price on the market on basic assortment and fair prices on wider assortment
- Assortment: ~ 22,000 SKUs
- Working hours: Open every day 8 a.m. to 11 p.m., (while ~32% of stores operate 24 hours a day)



Пятерочка



DXCBAL

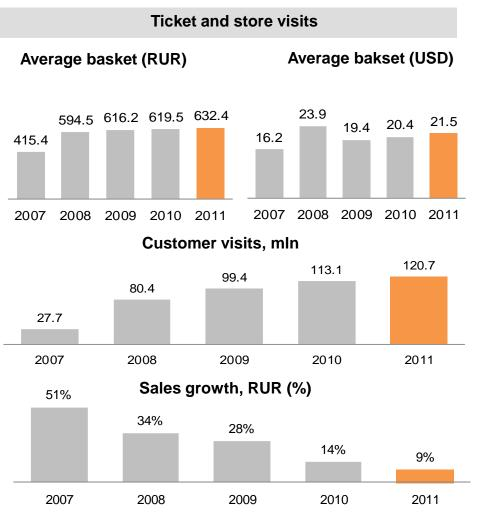
55+ stores added

Перекресток

Format expansion, # of stores

X5RETAILGROUP | Karusel: Key Operating Statistics

Перекресток



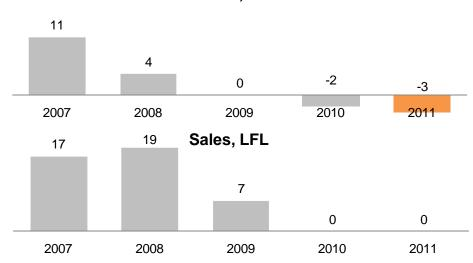
Note: 2009/2008 growth is based on pro-forma sales in 2008, 2008/2007 implies Karusel consolidation in 2007, 2007/2006 growth – organic; 2008 numbers - blended

Пятёрочка

LFL analysis, % +/-







💐 КАРУСЕЛЬ

X5RETAILGROUP Store Opening Process

	Soft Discounter 5 Пятёрочка	Supermarket	Hypermarket
Investment Committee approval	 Regional Investment Committees have autonomy to open leased stores. Owned real estate requires Central Investment Committee (CIC) approval 	 Format Investment Committee approval is needed 	CIC approval is needed
Store opening criteria	 Technical condition, location & infrastructure requirements Payback period – 20-40 months for leased stores / 72-84 months for owned stores NPV positive 	 Technical condition, location & infrastructure requirements Payback period – 20-50 months for leased objects / 72-80 months for owned objects NPV positive 	 Technical condition, location & infrastructure requirements Payback period – 32-55 months for leased / 85-110 months for owned NPV positive
Average total cost (excluding VAT)	 USD 300-400 th (excluding real estate investment) 	USD 1.5-1.7 mln (excluding real estate investment)	 USD 4.0-5.0 mln (excluding real estate investment)







Appendix 2: Management Bios







Andrei Gusev, Chief Executive Officer

Year of birth: 1972

Expertise: Andrei joined X5 in 2006, prior to that he executed the merger between Perekrestok and Pyaterochka. He has been deeply involved in X5 strategy development to drive top line growth. Andrei has had over 10 years of management experience in retail and FMCG sectors.

Education: Andrei graduated with honours from Moscow State University. He also holds an MBA from the Wharton Business School in the USA.



Kieran Balfe, Chief Financial Officer

Year of birth: 1969

Expertise: Kieran joined X5 in February 2011. He has almost two decades of management experience in the Russian market, most recently at Mars Inc. From 2001 to 2009, Kieran was Wrigley's Deputy General Manager and CFO for Emerging Markets. From 1996 to 2001, he held positions at Glencore, American Home Products and Japan Tobacco.

Education: Kieran graduated from University College Dublin with master degree in accounting. He qualified as a Charted Accountant in 1993 and was awarded a fellowship with the Institute of Chartered Accountants in Ireland in 2005.



Tatiana Kozhevnikova, HR Director

Year of birth: 1967

Expertise: Tatiana joined X5 in May 2011. From 1993 to 2011, she held positions at Coca-Cola, Mars, Ernst & Young, Metro Cash&Carry and Rosatom.

Education: Tatiana graduated with honors from Moscow State University, Economics Faculty, where she also received a Ph.D. in Economics for her work on labor factors in economic development. In 2007 Tatiana went through London Business School's Executive Program on Strategic Talent Management.



Paul Martins, Commercial Director

Year of birth: 1963

Expertise: Paul joined X5 in August 2011. He has more than 25 years of experience in multinational retail companies. He worked for Casino Group for 23 years, starting as a store manager and holding various positions including Commercial Director, Marketing Director and General Director of Geant hypermarkets (division of Casino Group in Poland). He headed the discounter chain Leader Price in Poland for seven years (another division of Casino Group). In 2007 Paul joined Tesco Group as Operations Director for small formats in Poland.

Education: Paul studied at the University of Lyon, Economics Faculty.

ерочка





Frank Michael Mros, General Director of Soft Discounter Format

Year of birth: 1963

Expertise: Frank will join X5 in June 2012. He has over 18 years of retail industry experience in Europe with the leading German discounter chain Lidl. He began his career at Lidl as a retail clerk and worked his way up through management positions in sales and logistics to the senior executive level. He served as a Managing Director of Lidl Germany, Lidl Poland and Lidl London, UK. *Education:* Frank graduated from Navy Academy in Germany.



Igor Sotnikov, General Director of Supermarket Format

Year of birth: 1968

Expertise: Igor has extensive managerial experience with X5. Igor had been running Perekrestok operations since 2005. From 2007 he headed logistics of X5. Igor served as CEO of X5 Ukraine for several years.

Education: Igor graduated from Bauman Moscow State Technical University in 1992. In 1997 he was awarded his second degree from Moscow State University, Mathematics Faculty.



Jan Fuchs, General Director of Hypermarket Format

Year of birth:1951

Expertise: Jan has joined X5 in November 2011. He has extensive retail industry experience in Eastern Europe and Russia. From 1998 to 2007 he served as Deputy Chairman and Chief Operating Officer of the Kaufland hypermarkets chain in the Czech Republic. He also served as Chief Operating Officer of REWE Group in Russia. *Education:* Jan graduated from Komensky University in Bratislava.



Valeriy Tarakanov, General Director of Convenience Format

Year of birth: 1958

Expertise: Valeriy joined X5 in 2008. Since 1989, he was engaged in entrepreneurial activities in Russia including the establishment of a convenience store chain in Moscow and.President and Chairman of the Board of Directors of Trade House Prodmiks. From 1995-1997 he was the President of Russian Association of fruit importers. Prior to that he held various positions at the USSR's Ministry of foreign trade.

Education: Valeriy graduated from Plekhanov Russian University of Economics and Academy of National Economy.









Alexander Ermolenko, Logistics Director

Year of birth: 1960

Expertise: Alexander joined X5 in August 2011. From 1987 to 2000, he was deputy Director of Communication, Electro-navigation and Information Department of the Novorossiysk shipping company. From 2000 to 2010 he served as Deputy CEO for logistics at OAO Magnit.

Education: Alexander graduated in 1987 with honors from Novorossiysk Marine-Engineering Academy, Radio Engineering Faculty.

Igor Pletnev, Director for Regional Branch Management and Organic Development

Year of birth: 1971

Expertise: Igor joined X5 in March 2011. Prior to his appointment as X5's Director for Regional Branch Management and Organic Development, Igor was Director for Regional Development in Kopeyka, a position he held since April 2007. Before joining Kopeyka he held positions in various companies including Evolution Asset Management Russian Land Asset Management, Evdakovsky Butter and Oil, Agricultural Sector Development Fund and ZAO Industry Investment.

Education: Igor was accepted to Moscow State University and transferred to the Belarusian State Pedagogical University where he graduated in 1998.

Anton Mironenkov, Mergers, Acquisitions and Business Development Director

Year of birth: 1976

Expertise: Anton joined X5 as Deputy Director in September 2006. From 2005 to 2006 Anton managed various projects in Alfa Group including the merger of Pyaterochka and Perekrestok. Anton began his business career in 2000 as an auditor at PriceWaterhouseCoopers, and subsequently spent four years as investment banker at Troika Dialog before his transfer in 2005 to Vice President position in Troika Dialog Asset Management.

Education: Anton graduated with honors from Moscow State University in 1998 with a degree in economics.



Teimur Shternlib, Chief Business Support Officer

Year of birth: 1980

Expertise: Teimur joined X5 in 2006 as IT Strategy Director. In 2009, he became deputy CEO and Chief Business Support Officer responsible for IT, regional branches and maintenance. Prior to joining X5, Teimur held various positions with Russian Oil & Gas company TNK. He also served as Chief Information Officer at Alfa Group.

Education: Teimur graduated from the Russian National University of Science and Technology "MISIS" with honors.



рочка



X5RETAILGROUP | Contact Information

IR Department Contact Details

Gregory Madick Executive IR Director

X5 Retail Group N.V. 28 bldg., 4, Sr. Kalitnikovskaya, Moscow, Russia

Tel.: +7 (495) 502 97 83 Mob.: +7 (910) 459 73 56

E-mail: Gregory.Madick@X5.ru

Anastasiya Kvon IR Director

X5 Retail Group N.V. 28 bldg., 4, Sr. Kalitnikovskaya, Moscow, Russia

Tel.: +7 (495) 792 3511 Mob.: +7 (926) 358 8545

E-mail: <u>Anastasiya.Kvon@X5.ru</u>

Andrey Napolnov Senior IR manager

X5 Retail Group N.V. 28 bldg., 4, Sr. Kalitnikovskaya, Moscow, Russia

Tel.: +7 (495) 662 8888 ext. 22-455 Mob.: +7 (926) 654 6262

E-mail: Andrey.Napolnov@X5.ru

<u>www.x5.ru</u>



