

ARDI Eligibility and Registration

Module 3

ARDI eligibility and Registration

- About ARDI and eligibility
- Registration process





The Access to Research for Development and Innovation (ARDI) program provides free online access to major scientific and technical journals to local, not-for-profit institutions in least-developed countries and low-cost access to industrial property offices in developing countries across the world.

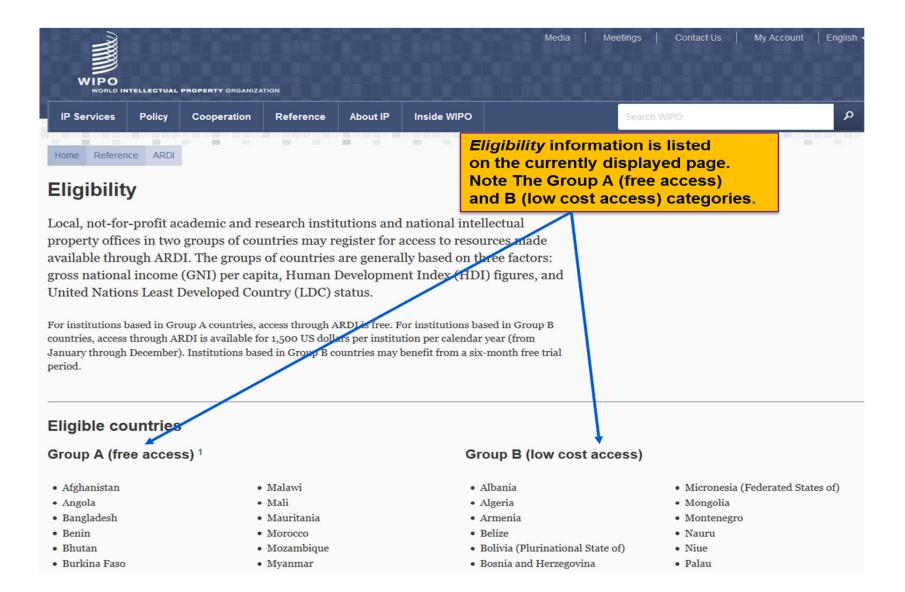
ARDI was launched in 2009 by the World Intellectual Property Organization in cooperation with 12 major publishers - American Association for the Advancement of Science;

American Institute of Physics; Elsevier; Institute of Physics; John Wiley & Sons; Oxford University Press; National Academy of Sciences; Nature Publishing Group; Royal Society of Chemistry; Sage Publications; Springer Science+Business Media; Taylor & Francis - to encourage innovation and assist developing countries in bridging the knowledge gap.

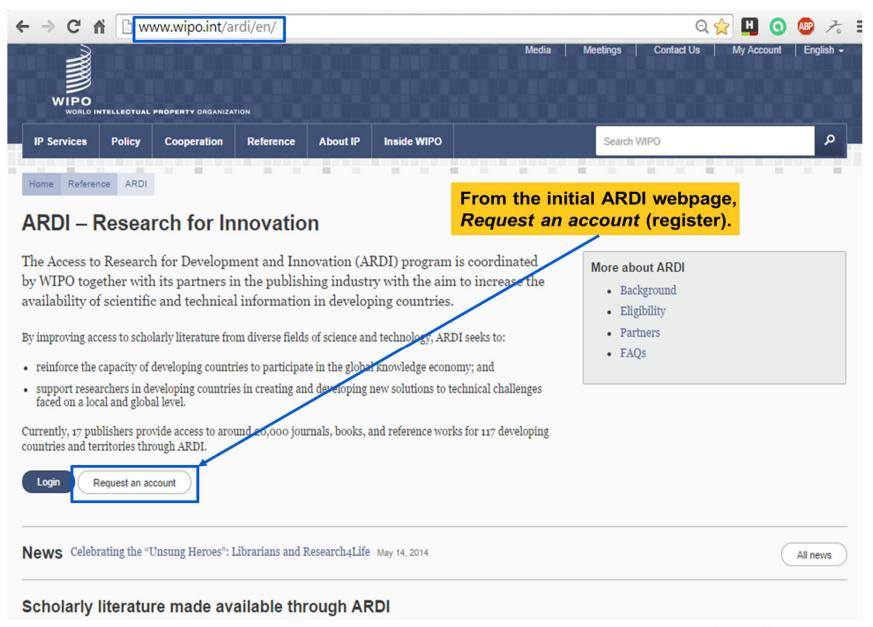
Access to scholarly literature is critical to the innovation process, as it represents an important source of scientific and technical knowledge and thus complements the information contained in patent documents. Particularly in fields such as biotechnology and organic chemistry, much of the most recent and relevant information is contained in science journals and similar publications, which are therefore indispensable for understanding the current state of the art.

WIPO already provides access to a rich source of scientific and technological information to be found in patents through its PATENTSCOPE Search Service. The accessibility and retrieval of scientific and technological information in journals complements and extends these search possibilities. Indeed, in certain technical fields, such as biotechnology, medical technology and computing, scientific and technical journals often provide the most relevant and recently available knowledge.







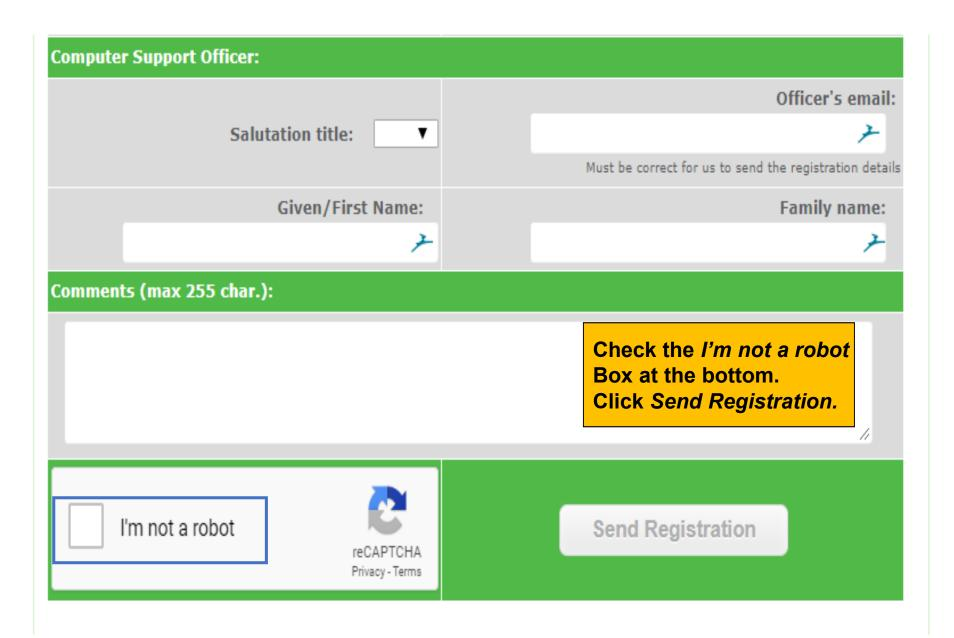




GORA OARE ARDI research4life 🐕 This is the R4L registration form. Check Access to Research in the Developing World that your institution is eligible and also check if your organization is a registered university or professional school. it may be eligible for access to the Research4Life Programmes (check eligibilit Your institution migh Before proceeding, please check the list of registered institution **ABOUT** s (registered universities and professional schools Please note that (1) Only one registration per programme is required per institution, and (2) More than one contact is required to register an institution. (3) Individuals are not eligible to register, only institutions. Once we review your registration, we will issue a common username and password for all staff at your institution. As Hinari, AGORA, OARE, ARDI and GOALI are in fact virtual libraries, we suggest that your institution's librarian be our main contact point. Should your institution not have a library, your director will be the main contact. Institution ▼ Country, area, or territory (REQUIRED): Type of institution (REQUIRED): Note: if you register for ARDI, Institution name full (REQUIRED): the institution has access to all 5 Research4Life programmes. Institution postal address: Institution city (REQUIRED): Telephone country code: Telephone city code: Institution telephone number (REQUIRED):



	https://registration.research4life	e.org/register/Default.aspx?language=EN
	Institution fax number:	>
Describe briefly your institution and (in director and support officer information. (on next slide)		
Registrant		
	Your salutation title: ▼	Your email (REQUIRED): Must be correct for us to send the registration details.
	Given/First Name:	Your family name (REQUIRED):
	>	*
	Your position:	Your department:
Librarian/Information Liaison		
	Salutation title: ▼	Librarian's email (REQUIRED): Must be correct for us to send the registration details
	Given/First Name:	Family name (REQUIRED):
Director		
	Salutation title: ▼	Director's email (REQUIRED): Must be correct for us to send the registration details
	Given/First Name:	Family name (REQUIRED):





This document is a step-by-step guide to completing the Research4Life online registration process - a very useful tool. rld

HOME **ABOUT ACCESS** TRAINING VOICES **NEWS** RESOURCES CONTACT FAQS **BLOG**

HOW TO REGISTER

The registration guidelines are available in: English Español Français

This document is a step-by-step guide to register online for the Research4Life programmes: Hinari, AGORA, OARE, ARDI and GOALI.











Following these simple guidelines will avoid problems in the registration process and ensure faster response to all registrations for the Research4Life programmes. Please review the following instructions in order to complete your registration:

Before registration:

- . Before filling the online form, please make sure that you have all the needed information. The more information you provide on the form, the faster we can process your registration.
- If your institution is a UNIVERSITY or PROFESSIONAL SCHOOL, before filling the form, check the list of Registered Universities and Professional Schools. If your institution is already listed DO NOT REGISTER again. Ask at your library for the access first and then send an enquiry to the HelpDesk.
- . If your account (UserID & password) has stopped working DO NOT REGISTER again, send an email to the HelpDesk explaining the problem. They will work with you to reactivate your access.
- Do NOT FILL MULTIPLE REGISTRATIONS while you wait to hear from Research4Life. This just slows down













FOLLOW US ON TWITTER

RT @laurie vasily: Check out this incredibly Important resource for #researchers...

@R4LPartnership @Agora_R4L

https://t.co/IKZ6Fc2FWZ 4 days ago retweeted via laurie vasily

RT @EditHorvth: What is #GOALI? Who can access it? What is available? Check a new

> WIPO INTELLECTUAL PROPERTY **ORGANIZATION**

Exercises

- This is the end of the ARDI Basic Course Module 3
- There are no exercises for this module unless your institution needs to register; remember - no individual registrations will be accepted and do check that your institution is not registered
- Updated July, 2018

